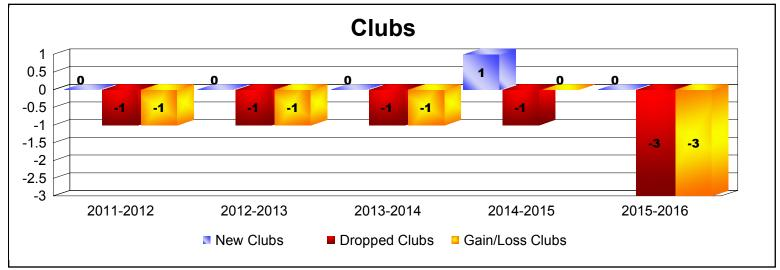
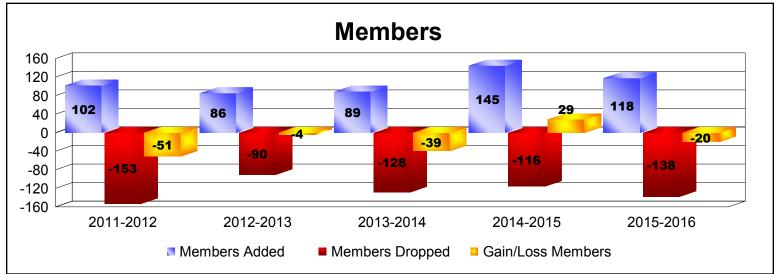
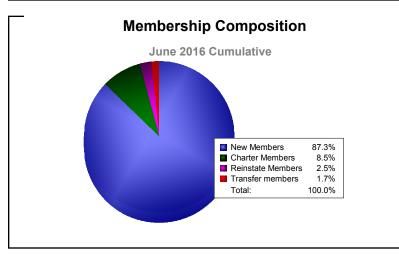
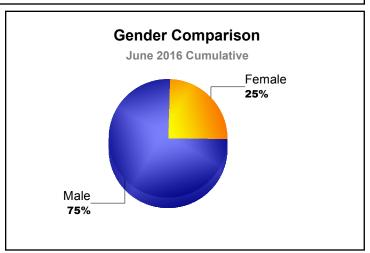
District 8 N As of June 2016 Cumulative

Year	New Clubs	Dropped Clubs	Gain/ Loss Clubs	New Members	Charter Members	Reinstate Members	Transfer Members	Total Member Added	Total Members Dropped	Gain/ Loss Members
2011-2012	0	-1	-1	95	0	6	1	102	-153	-51
2012-2013	0	-1	-1	78	0	3	5	86	-90	-4
2013-2014	0	-1	-1	82	0	3	4	89	-128	-39
2014-2015	1	-1	0	97	42	6	0	145	-116	29
2015-2016	0	-3	-3	103	10	3	2	118	-138	-20
Average	0	-1	-1	91	10	4	2	108	-125	-17









MBR0065 Page 1 of 1 9/15/2016 10:45:54AM